Product Information

Important information for each Wolf product is listed on the product rating plate (sticker). Refer to the illustration for each Wolf product for the exact location.

Information included on the product rating plate (sticker):

- Model and serial numbers. These numbers are required to register your product for warranty service.
- Electrical specifications including ratings.
- Gas specifications including ratings.
- Type of gas, for products manufactured for use with natural gas or LP gas.

Activate your warranty today for a rewarding ownership experience. Register in one of three easy ways:

- 1) Online at subzero-wolf.com/register.
- 2) Call 800-222-7820 (have your serial number ready).
- 3) Complete and mail the postage-paid reply card.

Built-In Ovens

The sticker is located below the control panel (door must be open).



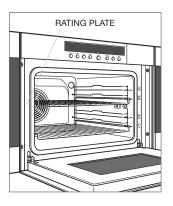


L series oven.

E series oven.

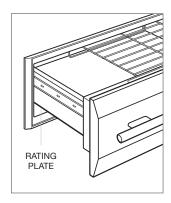
Convection Steam Oven

The sticker is located on the left oven side trim (door must be open).



Warming Drawers

The sticker is located on the left front floor area of the inner cabinet (drawer must be open).



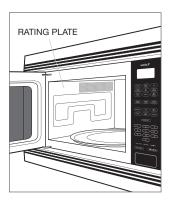
Drawer Microwave Ovens

The sticker is located on the bottom of the oven cavity (drawer must be open).



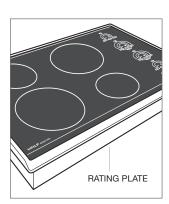
Standard Microwave Oven

The sticker is located in the upper area of the left interior wall (door must be open).

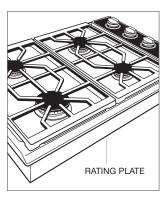


Cooktops

The sticker is located on the underside of the cooktop.



Induction cooktop.



Gas cooktop.

Convection Microwave Oven

The sticker is located in the lower left area of the front face frame (door must be open).

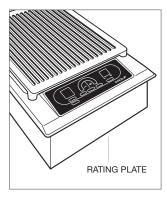


Integrated Modules

The sticker is located on the underside of the module.



Electric cooktop.



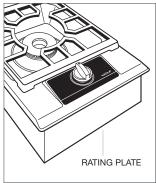
Grill module.



Steamer module.



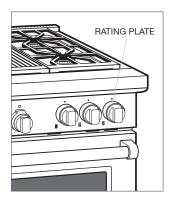
Fryer module.



Multi-function cooktop.

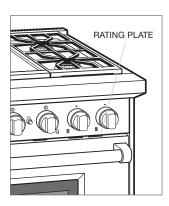
Dual Fuel Ranges

The sticker is located on the bottom of the control panel, at the far right, just above the oven door.



Gas Ranges

The sticker is located on the bottom of the control panel assembly, at the far right, just above the oven door.



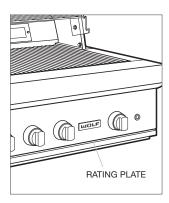
Sealed Burner Rangetops

The sticker is located on the bottom of the control panel, at the far right.



Outdoor Gas Grills

The sticker is located above the drip tray, behind the logo (drip tray must be removed).



Outdoor Modules

The sticker is located under the bullnose on the right side.



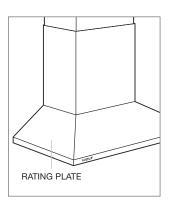
Cooktop Low-Profile Hoods

The sticker is located on the underside of the hood, above the filter (filter must be removed).



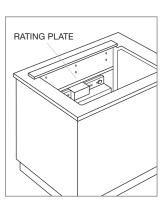
Cooktop Chimney Hoods

The sticker is located inside the left wall of the hood shell, above the filter (filter must be removed).



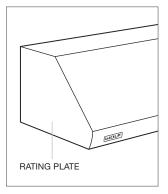
Downdraft Ventilation

The sticker is located above the blower housing on the front of the downdraft (below countertop).



Pro Ventilation

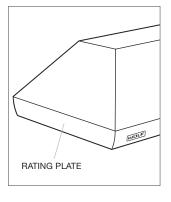
The sticker is located inside the left wall of the hood shell.

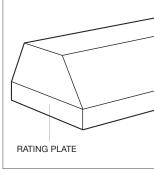




Pro wall hood.

Pro wall chimney hood.





Pro island hood.

Pro hood liner.

